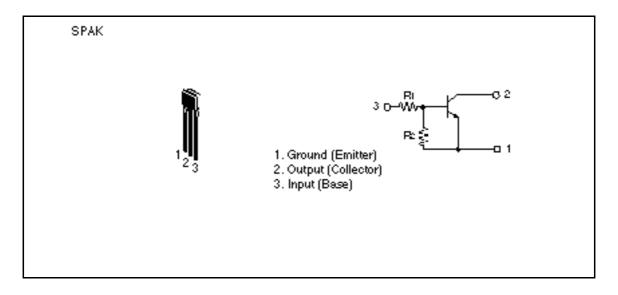
Silicon NPN with Internal Resistance

HITACHI

Application

Low frequency amplifier, Muting, Switching, Inverter

Outline



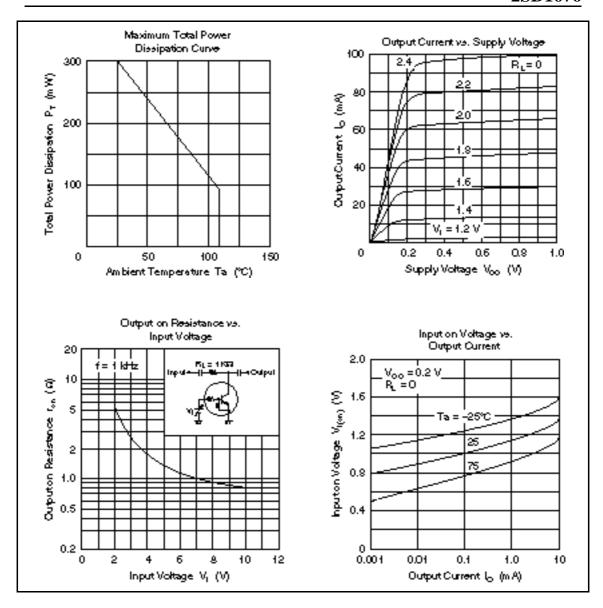


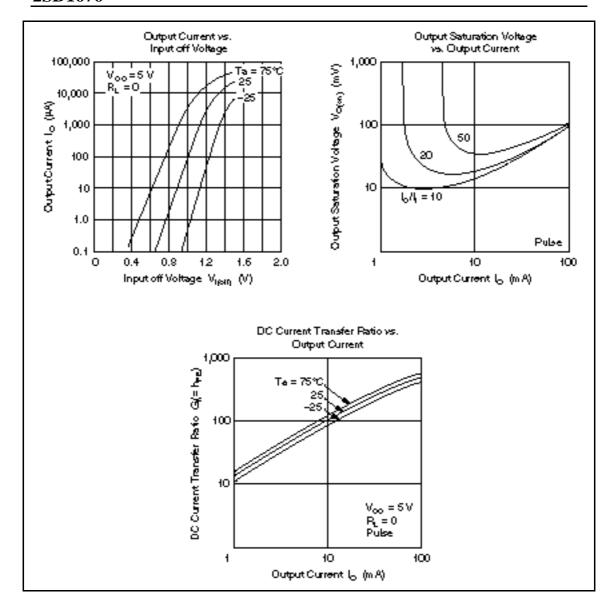
Absolute Maximum Ratings ($Ta = 25^{\circ}C$)

Item	Symbol	Ratings	Unit
Supply voltage	V _{cc}	20	V
Input voltage	V _I	±10	V
Output current	Io	600	mA
Total power dissipation	P _T	300	mW
Operating temperature	T_OP	-25 to +110	°C
Storage temperature	Tstg	-55 to +150	°C

Electrical Characteristics ($Ta = 25^{\circ}C$)

Item	Symbol	Min	Тур	Max	Unit	Test conditions
Input on voltage	$V_{I(on)}$	1.1	_	1.7	V	$V_{\rm CC} = 0.2 \text{ V}, I_{\rm O} = 10 \text{ mA}$
Input off voltage	$V_{I(off)}$	0.5		1.2	V	$V_{CC} = 5 \text{ V}, I_{O} = 10 \mu\text{A}$
Output saturation voltage	$V_{O(on)}$	_	20	40	mV	$I_0 = 10 \text{ mA}, I_1 = 0.5 \text{ mA}$
Output cutoff current	I _{O(off)}	_	_	0.5	μΑ	$V_{cc} = 5 \text{ V}, V_{i} = 0$
DC current transfer ratio	Gi	60	100	_		$V_{cc} = 5 \text{ V}, I_{o} = 10 \text{ mA}$
Input resistance	R ₁	_	6.8	_	k	
Resistance ratio	R_1/R_2	0.9	1.0	1.1		
Turn on time	t _{on}	_	0.3	_	μS	$V_{CC} = 5 \text{ V}, V_I = 5 \text{ V}, R_L = 1 \text{k}$
Storage time	t _{stg}	_	1.5	_	μS	_
Fall time	t _f	_	0.7	_	μS	_
Output on resistance	r _{on}		1.0	_		$V_1 = 7 \text{ V}, R_L = 1 \text{k}, f = 1 \text{kHz}$





When using this document, keep the following in mind:

- 1. This document may, wholly or partially, be subject to change without notice.
- 2. All rights are reserved: No one is permitted to reproduce or duplicate, in any form, the whole or part of this document without Hitachi's permission.
- 3. Hitachi will not be held responsible for any damage to the user that may result from accidents or any other reasons during operation of the user's unit according to this document.
- 4. Circuitry and other examples described herein are meant merely to indicate the characteristics and performance of Hitachi's semiconductor products. Hitachi assumes no responsibility for any intellectual property claims or other problems that may result from applications based on the examples described herein.
- 5. No license is granted by implication or otherwise under any patents or other rights of any third party or Hitachi, Ltd.
- 6. MEDICAL APPLICATIONS: Hitachi's products are not authorized for use in MEDICAL APPLICATIONS without the written consent of the appropriate officer of Hitachi's sales company. Such use includes, but is not limited to, use in life support systems. Buyers of Hitachi's products are requested to notify the relevant Hitachi sales offices when planning to use the products in MEDICAL APPLICATIONS.

IITACHI

Hitachi, Ltd. Semiconductor & IC DV. Nippon Bidg., 2-5-2, Ohte-medif, Chiyoda-ku, Tokyo 100, Japan Tet Tokyo (03) 3270-2111 Fex: (03) 3270-5109

For further in forme I on write to:

Hitechi Americe, Ltd. Semiconductor & IC Div. 2000 Sierre Point Perkwey Brisbane, CA. 94005-4835 USA

Tet +15-589-8300 Fex: 415-583-4207

Hitechi Burope GmbH Bedronic Components Group Carbinertal Burope Darneicher Streiße 3 D-85622 Feldkirchen München Tet 089-9 94 80-0 Fex: 089-9-29-30-00

Hitachi Burope Ltd. Bledronic Components DV. Nothern Burgoe Headquarters Whilebrook Park Lower Cook fem Road Maidenhead Borkehire SL68YA United Kingdom Tet 0628-585000 Fex: 0628-778322

Hitechi Asie Pte. Ltd. #5 Collyer Quey #20-00 Hitachi Tower Snapore 0104 Tet 535-2400 Fex: 535-1533

Hitechi Asia (Hong Kong) Ltd. Unit 706, North Tower, World Firence Centre Herbour City, Certon Road Teim She Teui, Kowloon Hang Kong Tet 27359248 Fex: 27306074